

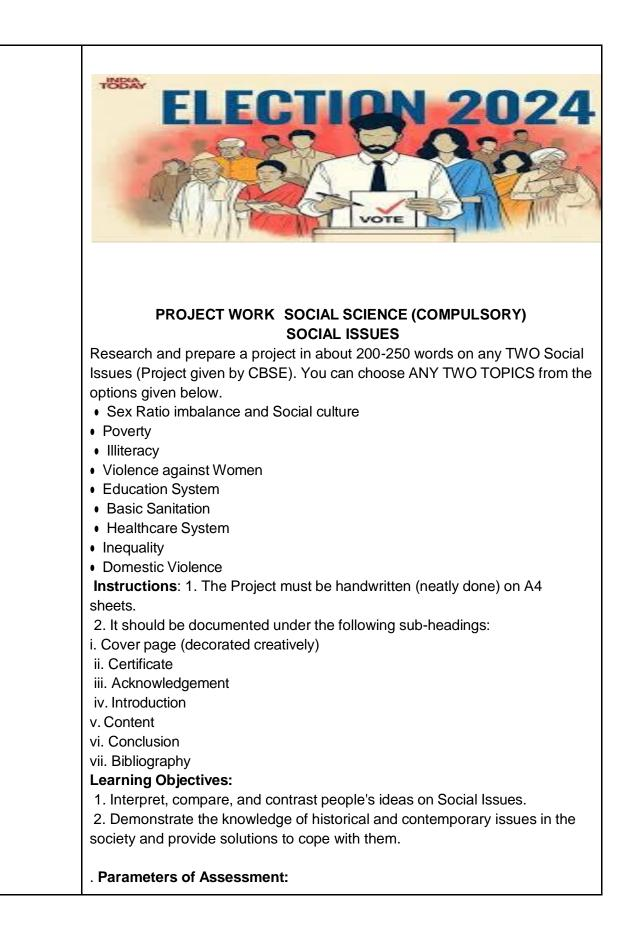
## SUMMER ASSIGNMENT (2024-25)

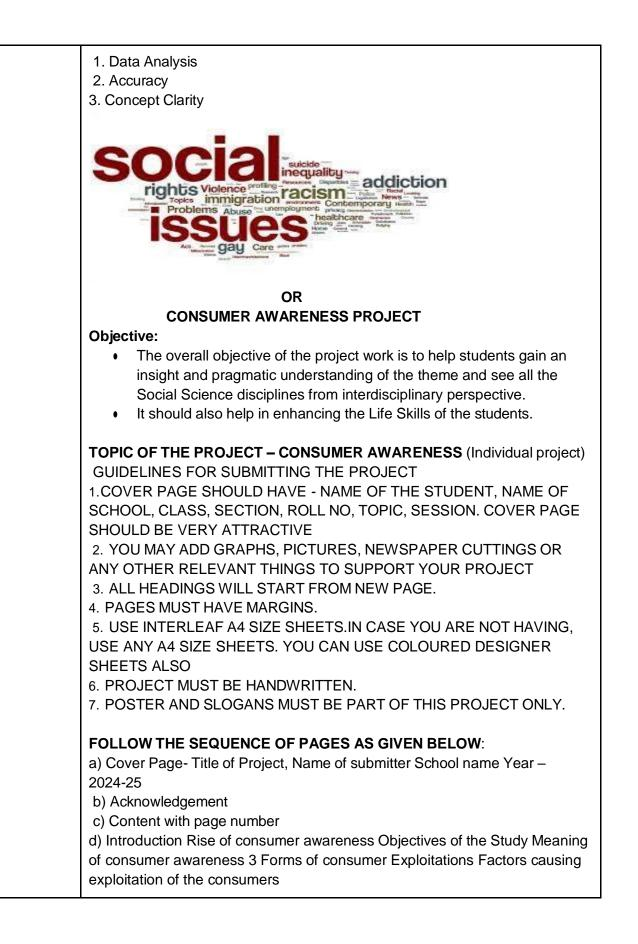
## $\mathbf{CLASS}-\mathbf{X}$

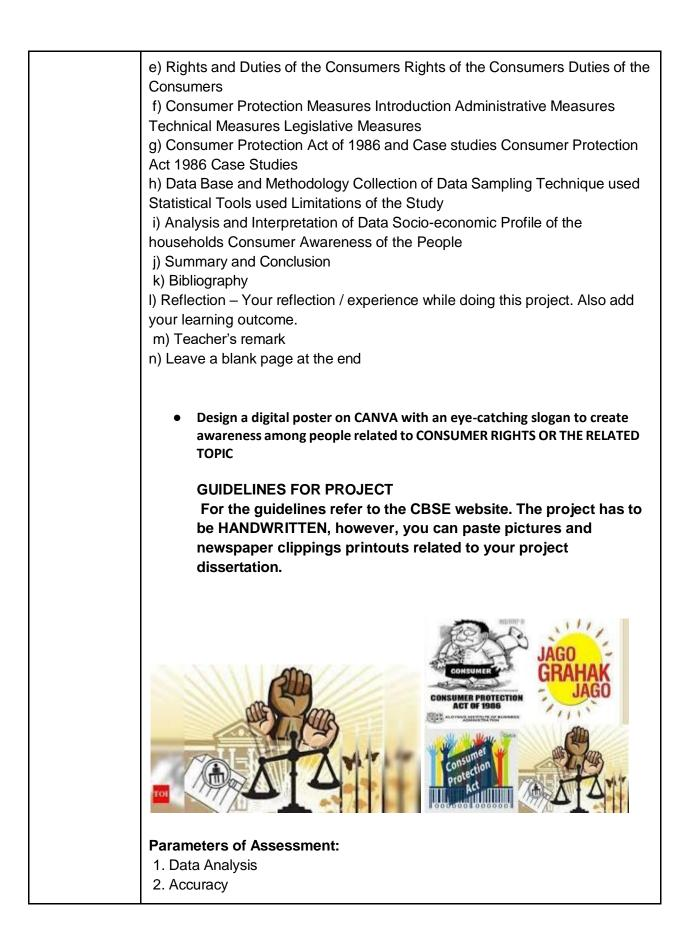
SUBJECT	HOMEWORK									
ENGLISH	Odisha festivals (Roll No. 1 to 20) Punjab festivals (21 to 40)									
	Presentation:									
	After researching, each group will write about their assigned state festivals.									
	The presentation can include:									
	A short explanation of the festival's history and significance.									
	Pictures of the festivals.									
	Wrap-up:									
	Write the similarities and differences between both cultures.									
	Highlight how festivals reflect the cultural heritage of their respective states.									
	Learning objectives: * This activity allows participants to appreciate the beauty and diversity of Indian classical dance traditions.									
	* It fosters cultural exchange									
	<ul> <li>* Strengthens the national bond between Odisha and Punjab.</li> <li>Rubrics</li> <li>(i) Presentation - 1</li> </ul>									
	(ii) Creativity - 1 (iii) Content - 2									

	(iv) Neatness - 1
HINDI	ग्रीष्मावकाश कार्य (2024-25) कक्षा-दसवीं विषय- हिंदी
	<ol> <li>पंजाब और उड़ीसा की सांस्कृतिक विशेषताएँ, लोक नृत्य और लोक गीतों का सचित्र वर्णन कीजिए। (परियोजना कार्य- रंगो तथा रंगीन पेंसिल द्वारा A4 sheet पर 5 या 6 पृष्ठों पर बनाएँ)</li> <li>पौधे रोपण (वृक्षारोपण) के लिए प्रोत्साहित करते हुए सरकार की ओर से विज्ञापन A4 sheet पर तैयार कीजिए।</li> </ol>
	सीखने के उद्देश्य: ॰ विद्यार्थियों में भाषा के व्याकरणिक पक्ष का विकास करना। ॰ विद्यार्थियों में स्वतंत्र सोच एवं कल्पना शक्ति का विकास करना। ॰ उनकी लेखन कला में सुधार लाना। ॰ विद्यार्थियों को अपने विचार अधिक स्पष्टता पूर्वक व्यक्त करने के योग्य बनाना।
	आंकलन संबंधी मापदंड: ॰ प्रस्तुति एवं समापन 1 ॰ रचनात्मकता 1 ॰ लेखन गुणवत्ता 1 ॰ प्रासंगिक कारक 1 ॰ सृजनात्मकता 1
	पीरियोडिक टैस्ट 1 के पाठ्यक्रम की दोहराई कीजिए।
MATHS	Do the shared assignments in link in separate notebook <u>https://drive.google.com/file/d/1FkAIV8kfrMjSI92NWemeNneFVoNrwUgb/view?us</u> <u>p=sharing</u>

r				
SOCIAL SCIENCE	<ul> <li>(ART INTEGRATION ACTIVITY WITH EBSB)</li> <li>The Lok Sabha elections, held every five years, are a crucial event in India's democratic process. They determine the members of the Lok Sabha, the lower house of India's bicameral Parliament. In this homework, you will explore the 2024 Lok Sabha elections with a special focus on the states of Punjab and Odisha. COLLAGE/CHART MAKING</li> <li>Creating a collage or chart can be an engaging and informative way to understand and present information about the Lok Sabha elections. Below are some ideas to help you create visually appealing and educational collages or charts with a special focus on Punjab and Odisha.</li> <li>1.ROLL NO 1 to 10</li> <li>Create a bar chart or pie chart showing the election results for Punjab and Odisha. Include the number of seats won by each party. Use different colors to represent different parties and provide a legend for easy reference.</li> <li>2.ROLL NO 11 TO 20 Create a collage showcasing the symbols , logos ,photos of prominent candidates from each major party in Punjab and Odisha.</li> <li>3.ROLL NO 21 onwards Collage that highlights the major issues in the 2024 elections for both states. Use newspaper clippings and printed images to represent topics like agriculture, unemployment, development. and tribal welfare.</li> </ul>			
	Steps to Create Your Collage or Chart			
	<ul> <li>Research and Gather Materials: Collect all necessary information, images, and materials before starting your collage or chart.</li> <li>Plan the Layout: Sketch a rough layout to plan where each element will go. Ensure your collage or chart has a logical flow and is easy to read.</li> <li>Create and Assemble: Cut out and arrange your images, symbols, and data on the paper. Use glue to fix everything in place. Add labels and annotations with markers.</li> <li>Review and Finalize: Check for any errors or missing information. Make sure everything is neatly arranged and easy to understand.</li> </ul>			
	i)Content accuracy			
	ii)Originality			
	iii)Competencies exhibited and Presentation			







	3. Concept Clarity				
SCIENCE	Research on the given topic according to your Roll no. Prepare a handwritten report for each topic in 200 words.				
	I. Soil- Ology – keep soil Alive! The soil is the great connector of lives, the source and destination of all. Explain the importance of soil management for a sustainable living and communicate that soil is no dirt!				
	Note- It is your Art integrated, interdisciplinary activity with geography as given below- Refer to the soil map of Punjab and Odisha and find out the crops that grow in the given states. Prepare a list of crops that a particular kind of soil supports. (ROLL NO. 1-16)				
	<ul> <li>II. Survey and research on the Global impact of respiratory diseases.</li> <li>TASK 1- Find out the five most common respiratory diseases which are the causes of severe illness and death worldwide. Paste pictures and the prevention, treatment and control of that disease.</li> <li>TASK 2- Draw/ design a catchy caption for World Lung Day 2024.</li> <li>(ROLL NO. 17-34)</li> </ul>				
	ASSESSMENT PARAMETERS- 1. COVER PAGE DESIGN. 01 MARK 2. CONTENT AND CREATIVITY 04 MARKS				
PUNJABI	1. ਉੜੀਸਾ `ਭ ਪੈ ਜਥ °ਨ ੂੁ ਦਰਸਾ `ਦ ਦੇਹ ਪ਼ ਤ `ਦ ੱਥੋਂ ਧ `ਡ ਸਾਫ਼ `ਭ ੱਥੋਂ ਧ ੈਸ ਗੀਤਕਾਰ ਇੱਕਾ ਤਸਵੀਰ ੱੋਏ ਇੱਕ ਕੋਈ ਉਹਨ ਦੀ ਜਾਣਕਾਰੀ ਦਰਸਾ ਦੀ (A3) ੀਟ ਿਤਆਰ ਕੋਰ 2. ਪਾਠ ਪੁਸਤਕ ਵਿੱਚ ਦਰਜ ਦੋਹ ਇਕ ਰੀਆਂ (ਦੂਜਾ ਿਵਆਹ ਜ ਜਫਰਨਾਮਾ) ਕਿੱਲਿਕ `ਤਅਧਾਿਰਤ `ਮੁਖ਼ ਘਟਨਾਵ °ਨੂੁਦਰਸਾ ਦੀ ਹੋਈ `ਇੱਕ ਸਕਰੈਪ ਫਾਈਲ (9 ਤ 10 `ਖ਼ੁ) ਤਸਵੀਰ ਸਿਹਤ ਿਤਆਰ ਕੋਰ (For Girls)				

		3. ਸੁਰਜੀਤ ਪਾਤਰ ਜ ਅਨੁਸਾਰ (A3 ) ੀਟ 1 (For Boys) ਜਰੂਰੀ ਨਟ - (PT-1) ਿਸਲੇਬਸ ਯ *ਮੁਲ ਕਣ ਦੇ ਆਧਾਰ- * ਪ੍ਰਸਤੁਤੀਕਰਨ -2 * ਿਲਖਾਵਟ -1 * ਸ਼ਿਤਰ ਕੀਤੀ ਗਈ * ਰਚਨਾਤਮਕਤਾ 1	ਿਤਆਰ ਕੀਤੀ ਜਾਵੇ। ਸਦ ਕੋਰ	ਖ਼ੁ ਘਟਨਾਵ ੰਨੂੁ ਦਰਸਾ €ਆਂ ਹੋਈਆਂ ਤਸਵੀਰ	ਅੋਸ਼ਜੀਵਨ ਿਬਓਰੇ`ਦ			
SEWA PROJECT	Prepare a plan to make YOUR households more efficient and sustainably functioning unit. a) Prepare a chart to evaluate the monthly household expenditure on various items used by your family and the waste generated. Talk to your parents and other family members to collect the information.							
	Items Monthly List of waste generated							
		Groceries	INR	Packaging material- Plastic bags, tetra packs, cartons, plastic bottles etc.	_			
		Fruits & Vegetables	INR	Food waste				
		Clothing (monthly average)	INR	Old clothes, buttons, bed sheets, old shoes etc.				
		Electricity	INR					
		Transport	INR					
		Cooking Gas	INR					
		Water	Litres	Waste water from kitchen, laundry etc.				
	For this, it possible. generation RUBRICS PRESEN CONTEN	should use min To ensure this, s n of household v – TATION - 1MAF	imal resour suggest way vaste can b RK RKS	ave minimal impact on the en ces and generate as less w /s in which use of resources e minimized.	aste as			



