



D.A.V Public Senior Secondary School

Phase 10 - Mohali

**SUMMER
ASSIGNMENT**

CLASS-L.KG





Dear Parent,

With warmth within and warmth around Summer vacation brings excitement for children. Our young explorers at this time enthusiastically explore and enquire. During these exploration and play they nurture their curiosity in their holistic development.

So, let's provide a positive learning atmosphere to them so as to bring quality changes in child. While the child works on the given suggested tasks, support her/him in such a manner that it builds responsibility and ownership towards the task. This kind of support will make your child feel empowered and independent

Regards



Here are some guidelines which can be followed during the summer break:

- Encourage the child to be expressive and to speak clearly.**
- **Involve your child in household chores such as asking him or her to keep the fruits and vegetables in the refrigerator, laying down the table, arranging the clothes in their drawer and so on.**
- **Make them responsible by asking them to perform the tasks pertaining to their siblings/ elders.**
- **Narrate good pictorial bed-time stories to your child.**
- **Assist your child to turn the pages of story books.**
- **Encourage them to eat healthy and hydrate them with lot of water , juices , coconut water etc.**

Let's Be Independent:

- ❖ Kindly learn to button/unbutton the dress and zip/unzip
- ❖ Learn to use napkin and apron on the table and how to fold it nicely after use.
- ❖ Water the plants which you have at home together with your family members on every Sunday.
- ❖ Help your parents in cleaning the car/ scooter/ bike and in laying down the table for lunch time/ dinner time.
- ❖ Make a habit of cleaning up the table after having meals.
- ❖ After playing with your toys, learn to keep them back at the proper place.
- ❖ Do a lot of colouring activities.
- ❖ Learn your home address and phone number of your father and mother orally





Following is a list of suggested activities which may be carried out to nurture creativity, imagination and scientific temperament in our tiny tots.

❖ **Physical exercises / yoga**

Do the morning exercises regularly.

❖ **Have a fruit break** : Start your day with a seasonal fruit to keep you healthy and energized.

❖ **Experiential learning (sink / float)**

To promote scientific temperament among our curious explorers encourage them for a little play with water activities. Do help them in picking up objects from the surroundings to help them during the activity. You may show them the video using the link provided

Link: <https://youtu.be/2PpYpS8zFTA>

COOKING WITHOUT FIRE

Our munchkins can cook too !

Encourage the kids to prepare some healthy food without using fire.
Try to make the meals as colourful as possible.



✓Preparing the fruit salad/ fruit chaat


Link:- <https://youtu.be/YU6uKYsqWEg>

✓Preparing healthy ice-cream at home

Link :- <https://youtu.be/jwmNjJgZanM>



PIGGY BANK



A Piggy bank can be a great way to teach children the importance of saving from a young age. Help your child to make a decorative Piggy Bank during the vacation and let him/her to put a coin daily in the piggy bank. Write the name of the child on it with a marker. Make them aware that saving money for the future is a good habit and **the more they save, the more their money will grow.**

(You may make changes in the prop as per your choice) Link: <https://youtu.be/DnrCJeuGA2k>





ALL ABOUT ME CRAFT: Watch the given link and prepare the prop for 'My Self' activity.
Accordingly prepare your child to speak few lines on 'My Self'.
(You may make changes in the prop as per your choice)

Link:

https://drive.google.com/file/d/1lq7SeNx8CNI_PjEpL8sHcV6QNfk7Z_DP-/view?usp=drivesdk



DIGITAL LIBRARY

Watch the given links:

LINK: <https://youtu.be/75NQK-Sm1YY>

LINK: <https://youtu.be/FB5-7tliX-I>

LINK: <https://youtu.be/vMPPrZkEL9W8>

LINK: <https://youtu.be/hkoljDGQkzQ>

LINK: <https://youtu.be/mOrz0fOx2X8>

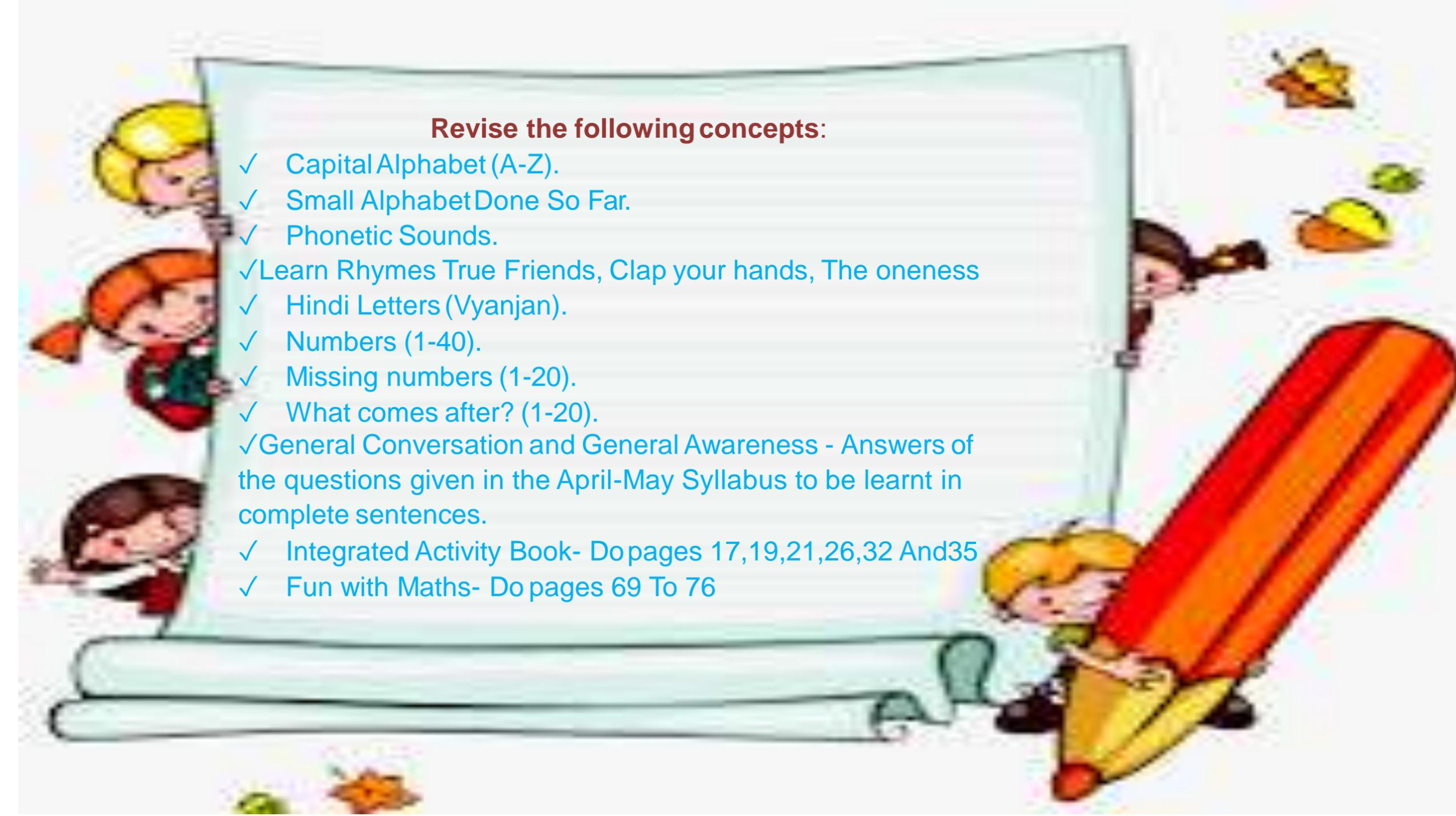
LINK: <https://youtube.com/watch?v=CI5rtPN03QQ&feature=share>





Language Development:- Learning a language becomes easy, when we adapt and adopt it. For that using it in day to day life is important. So, let's converse in English. Start with using these small sentences and encourage the child to speak in English. Like –

- How are you? I'm fine/good, Thank you.
- May I wash my hands?
- Mamma, I am thirsty .Please give me water. [Fetch me a glass of water].
- Mamma, I am hungry. Give me something to eat.
- May I go to toilet?
- May I go to drink water?
- Excuse me.
- May I come in?
- Please, open /close my tiffin/bottle.
- I have finished my work/food.

A colorful illustration featuring a large, light blue rectangular board with horizontal lines. On the left side, three children are peeking out from behind the board: a girl with blonde hair at the top, a girl with red hair in the middle, and a girl with brown hair at the bottom. On the right side, a girl with brown hair is also peeking out. At the bottom right, a boy with blonde hair is sitting on the ground, holding a giant red and orange striped pencil that is as tall as he is. The background is white with scattered autumn leaves in yellow, orange, and green.


Revise the following concepts:

- ✓ Capital Alphabet (A-Z).
- ✓ Small Alphabet Done So Far.
- ✓ Phonetic Sounds.
- ✓ Learn Rhymes True Friends, Clap your hands, The oneness
- ✓ Hindi Letters (Vyanjan).
- ✓ Numbers (1-40).
- ✓ Missing numbers (1-20).
- ✓ What comes after? (1-20).
- ✓ General Conversation and General Awareness - Answers of the questions given in the April-May Syllabus to be learnt in complete sentences.
- ✓ Integrated Activity Book- Do pages 17,19,21,26,32 And 35
- ✓ Fun with Maths- Do pages 69 To 76

Name _____

Date _____

for
Kids



Write each missing number.

Name _____

Date _____


Farm Animal Counting

Count the number of each animal and write the number in the box

1.



2.



3.



4.



5.



6.





Name _____
Date _____

What Comes After

8 → 9

7 →

6 →

12 →

9 →

18 →

11 →

17 →

13 →

10 →

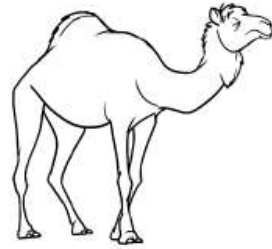
Grade



Write the Initial letter and colour the pictures

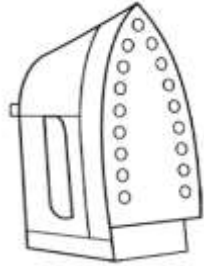
NAME:- _____

DATE: _____



Match the picture with initial letter and colour the pictures

Name _____ Date _____



i




e

c



l



Match the picture with initial letter and colour the pictures

Name _____ Date _____



ग



क




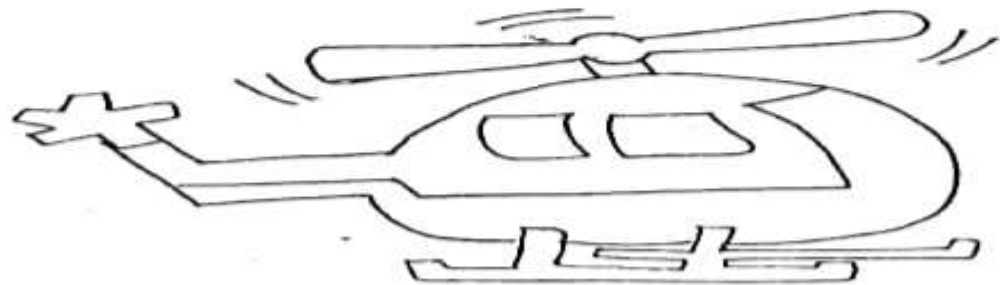

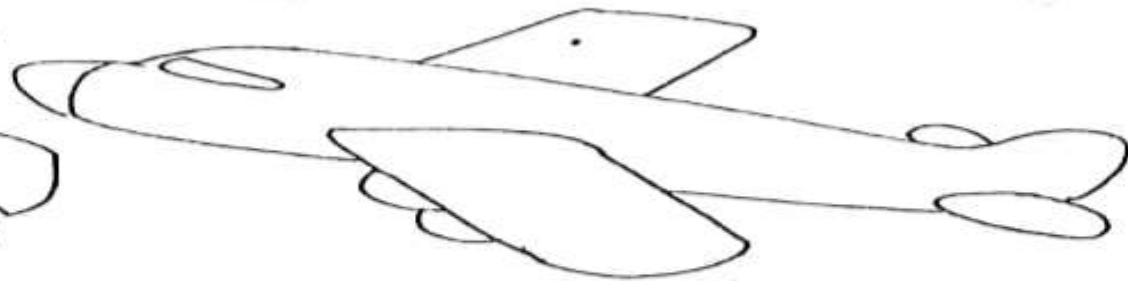
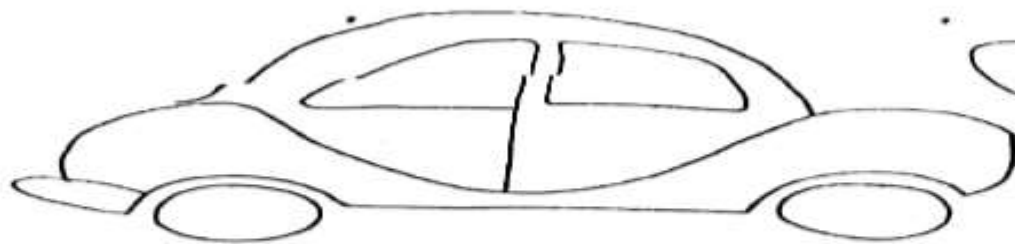
घ



ख

Name _____ Date _____

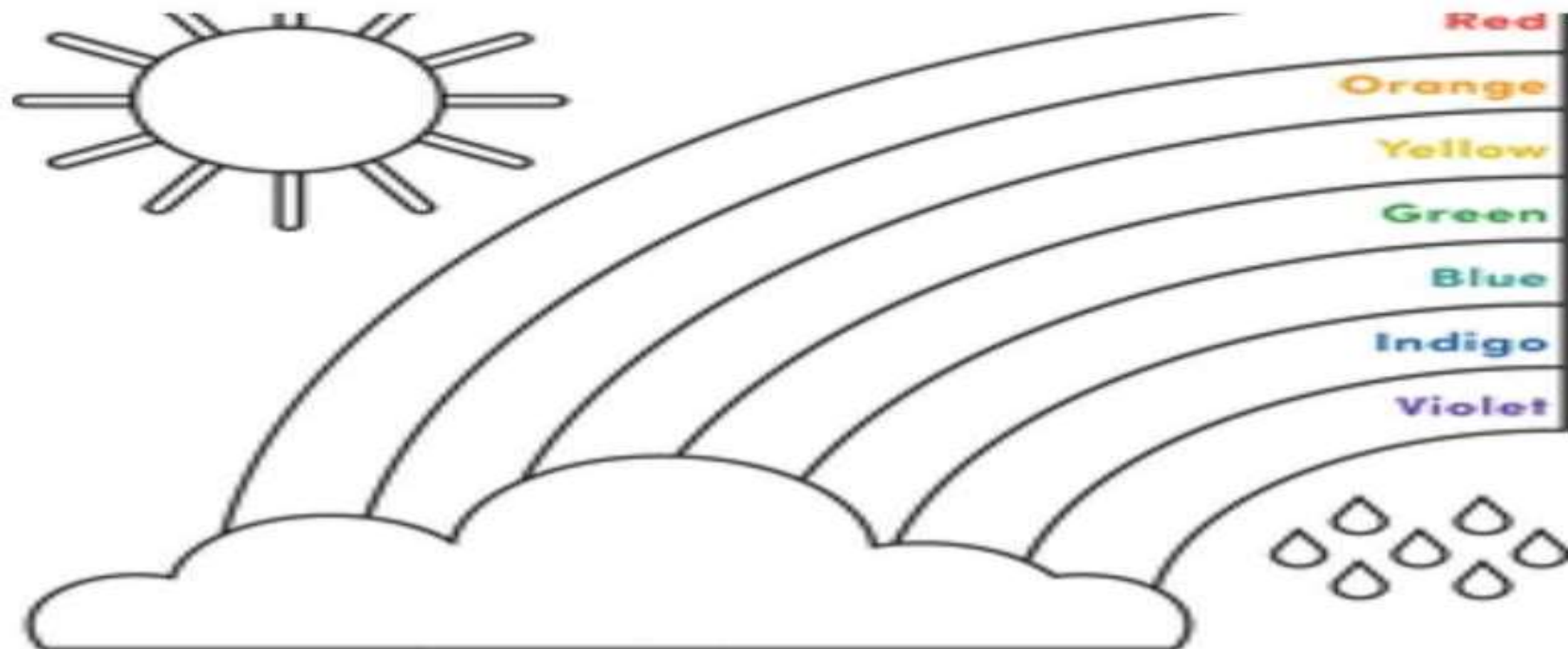
Colour the Air Transport red, Land Transport yellow and Water Transport blue.



COLOUR THE PICTURE

Name _____

Date _____



How many colors does a rainbow have? _____



Dear Parents

- Last date for the submission of summer assignment is 11.07.2022.
- Best worksheets will be displayed on the class bulletin boards.
- kindly take care of paper and neatness of worksheets.

Regards



**ENJOY
HOLIDAYS**

